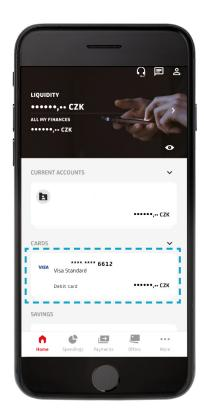
BLOCK YOUR CARD

STEP 1 Log in to the app.



STEP 2 Tap on the card you want to block.





BLOCK YOUR CARD

STEP 3 Tap on BLOCK CARD.



STEP 4 Read terms and tap OK.

UniCredit Bank

ОК

₽.

View PIN

Block your card

You cannot find your card or it was stolen? Block it immediately. Your card will be blocked until you unblock it.

0.0

⋳

Block card

< BACK

Cards

Visa Standard

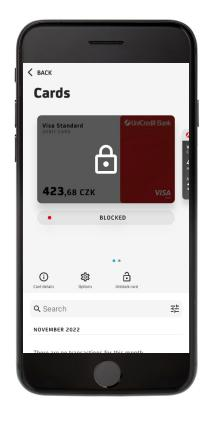
Cancel

钧

Options

()

STEP 5 You have blocked your card.



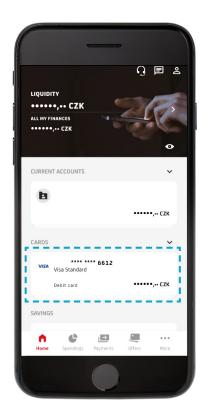


UNBLOCK YOUR CARD

STEP 1 Log in to the app.



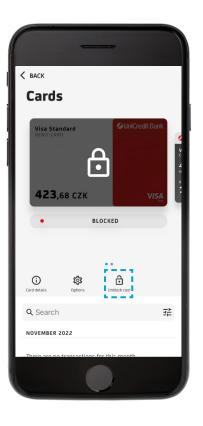
STEP 2 Tap on the card you want to unblock.





UNBLOCK YOUR CARD

STEP 3 Tap on UNBLOCK CARD.



STEP 4 Read terms and tap OK. **STEP 5** Your card is unblocked.





